Siegfried

Building a leading fully integrated CDMO player:

Siegfried with robust sales growth and higher margins in 2019

Media and analyst conference on full year 2019 Zurich – 04 March 2020

Safe harbor statement

This document is solely for use in connection with the presentation held by Siegfried Holding AG. It is furnished to you for your information and you may not reproduce it or redistribute to any other person. No representation or warranty, express or implied, is made to, and no reliance should be placed on, the fairness, accuracy, completeness or correctness of the information or opinions contained herein. Siegfried Holding AG shall not have any liability whatsoever for any loss whatsoever arising from any use of this document, or its content, or otherwise arising in connection with this document.

This document may contain forward-looking statements which involve risks and uncertainties. These statements may be identified by such words as "may", "plans", "expects", "believes" and similar expressions, or by their context. These statements are made on the basis of current knowledge and assumptions. Various factors could cause actual future results, performance or events to differ materially from those described in these statements. No obligation is assumed to update any forward-looking statements.

Neither this document nor any copy of it may be taken or transmitted into the United States or distributed, directly or indirectly, in the United States or to any US person. In addition, neither this document nor any copy of it may be taken or transmitted into Canada or Australia or distributed or redistributed in Japan or to any resident thereof. The distribution of this document in other jurisdictions may be restricted by law and persons into whose possession this document comes should inform themselves about, and observe, any such restrictions.

This document does not constitute or form part of an offer to sell or a solicitation of an offer to purchase any shares and neither it nor any part of it shall form the basis of, or be relied upon in connection with, any contract or commitment whatsoever.

By participating in the presentation or by accepting any copy of this document, you agree to be bound by the foregoing limitations.

Executive summary: Status & outlook

Looking back: 2019 in facts & figures

Looking ahead: 2020 and beyond

- > The playing field
- > Size matters
- > Outlook

Successful as a global team: Higher sales and Core EBITDA in 2019 – still positive outlook for 2020 despite uncertain macro environment

- > Robust growth of net sales to CHF 833.5m (+4.9% and +6.9% in LC)
- > Increased Core EBITDA of CHF 140.7m (+11.3%) at a margin of 16.9%; core net profit CHF 65.7m
- > BoD proposal to the AGM in April 2020: Cash distribution of CHF 2.80 per share to shareholders
- Investments in technology and capacity: Multi-purpose train in Zofingen, micronization facility in Evionnaz, R&D labs in Hameln to strengthen biologics DP business
- > Siegfried Academy: Substantial investments in skills of employees of all levels
- Successful US-FDA inspections in Minden, Irvine, Evionnaz and Zofingen also Nantong successfully audited by the US-FDA in August 2019 with "no action indicated"; import permit for the US
- > New revolving credit facility signed: Further expansion of financial headroom at better terms
- > Outlook 2020: Despite uncertain macro environment (COVID-19), low single-digit percentage growth of sales (at local currencies) and modest improvement of the Core EBITDA margin
- Mid-term outlook confirmed: Profitable organic growth in line with market with the ambition to outgrow including selective and value accretive M&A

Executive summary: Status & outlook

Looking back: 2019 in facts & figures

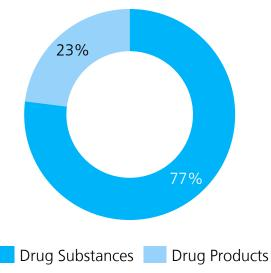
Looking ahead: 2020 and beyond

- > The playing field
- > Size matters
- > Outlook

Robust growth in net sales

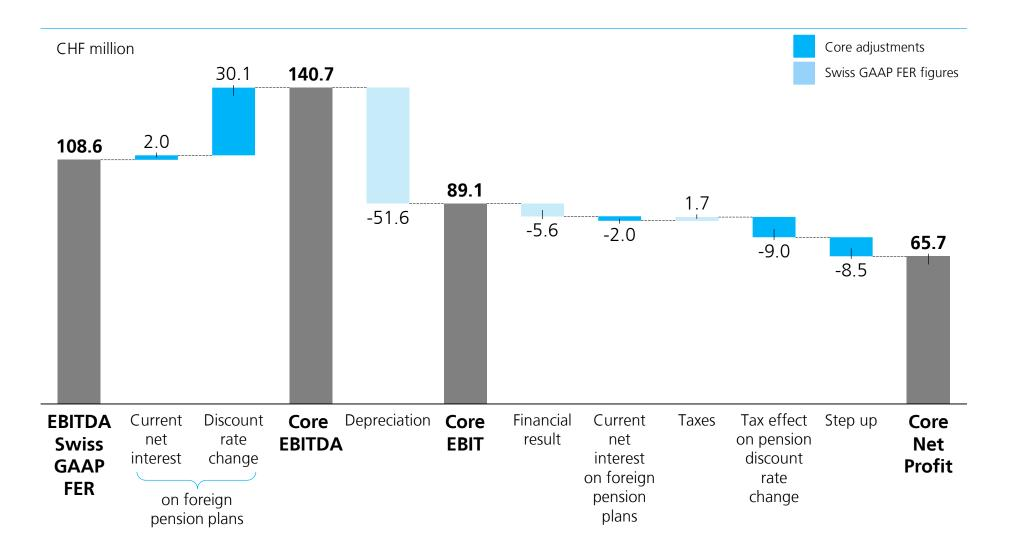
CHF million	2019	2018	Change
Drug Substances	638.6	595.5	+7.2% (+9.0 in LC)
Drug Products	194.9	198.8	-2.0% (+0.5% in LC)
Total	833.5	794.3	+4.9% (+6.9% in LC)

- > Net sales grew by +6.9% in local currencies (LC)
- Drug Substances accounted for approx. 77% of net sales, Drug Products for approx. 23%
- > Drug Substances grew by +9.0% in LC year-on-year
- Drug Products recorded a slight increase of +0.5% in LC year-on-year

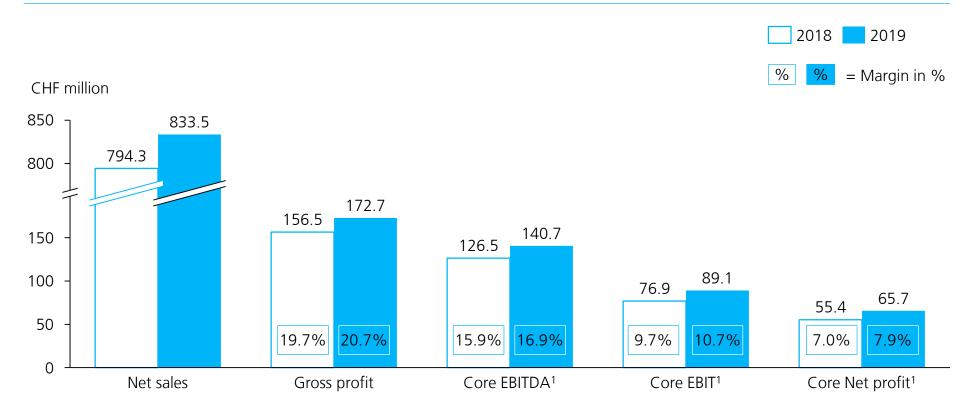


Net sales split 2019

Swiss GAAP FER to core results: Reconciliation for 2019



Another year of profitable growth: Increased sales and profits, on all levels



Increase of Core EBITDA margin to 16.9%, from 15.9% in 2018

1. Numbers for 2018 are restated

Media & Analyst Conference – 04 March 2020

Robust profitable growth in 2019: Increased sales, core EBITDA, core EBIT and core net profit

CHF million	2019	2018
Core results		
Net sales	833.5	794.3
Cost of goods sold	-660.8	-637.8
Gross profit	172.7	156.5
Marketing and sales costs	-16.6	-16.1
Research and development costs	-33.3	-27.5
Core administration and general overhead costs	-38.1	-42.8
Other operating income	4.5	6.7
Core EBIT	89.1	76.9
Core financial expenses	-5.2	-5.7
Exchange rate differences	-2.5	-2.5
Core profit before income taxes	81.5	68.7
Core income taxes	-15.8	-13.3
Core net profit	65.7	55.4
Depreciation	51.6	49.6
Core EBITDA	140.7	126.5

R&D cost higher due to continued investments

Each number is rounded individually

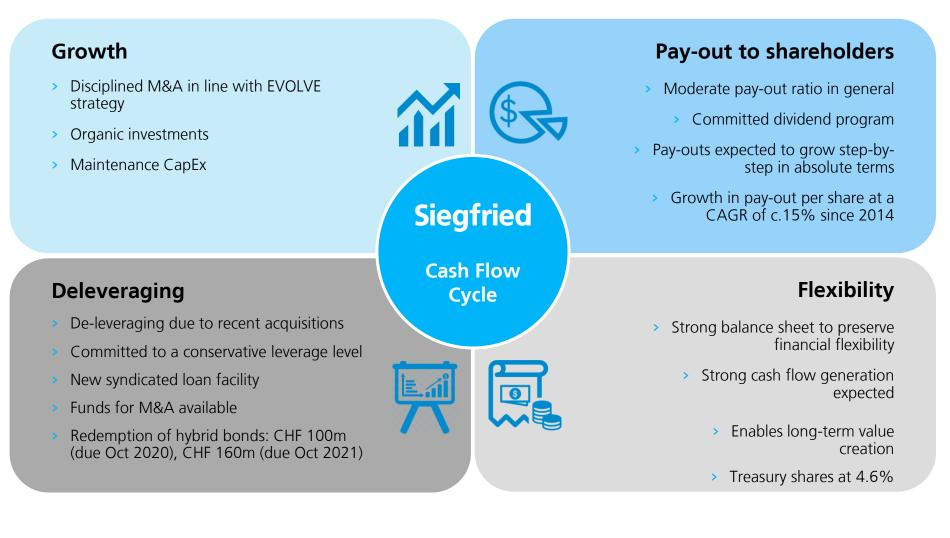
Continued high operating cash flow of CHF 135.6m before changes in NWC

CHF million	2019	2018
Operating cash flow before changes in NWC	135.6	134.9
Change in NWC	-70.0	-28.9
Operating cash flow	65.6	106.0
Purchase of PPE and intangibles (net)	-61.9	-60.0
Other investing activities, acquisitions	-	-1.8
Cash flow from investing activities	-61.9	-61.8
Free cash flow	3.8	45.9
Cash flow from financing activities	-17.8	-37.9
Net change in cash	-14.0	6.2

Stable operating cash flow generation, however, affected by short-term increase of inventory of semi-finished goods ("work in progress")

Each number is rounded individually

Siegfried's capital allocation follows a clear set of priorities to provide funds for strategy execution



Siegfried

Pay-out proposal to the AGM on 17 April 2020: Increase by 20 cent to CHF 2.80 per share

- > Siegfried's Board of Directors proposes to the Annual General Meeting in April 2020:
 - » Reduction of the par value from CHF 27.00 per share by CHF 2.80 to CHF 24.20 per share
 - » Distribution of the amount of the par value reduction of CHF 2.80 per share to shareholders (instead of a dividend)

Executive summary: Status & outlook Looking back: 2019 in facts & figures

Looking ahead: 2020 and beyond

- > The playing field
- > Size matters
- > Outlook

Siegfried does matter to customers, patients and society – every day, everywhere



- Approx. 1.500 APIs are contained in pharma products approved by the US-FDA
- Thereof Siegfried supplies approx. <u>200 APIs</u> acting as a significant source ensuring patients' therapy continuity
- > Based on our current portfolio, Siegfried serves approx.
 40 million patients annually
- This is equal to five times the Suisse population or twice the population of New York City
- > Significant share of the annual global caffeine supply
- Many caffeinated beverages we consume contain a Siegfried product
- > Up to 1bn people get in contact with Siegfried products each year

Source: EvaluatePharma World Preview 2018; FDA orange book; Siegfried estimates

A global team working for a joint goal: A strong mission supported by a shared vision and a strong set of values as basis for our success

Mission



"With mastery of science and technology, we take the precious innovations of our pharmaceutical customers to industrial scale and manufacture safe drugs for patients worldwide"

Vision



"Siegfried is the most trusted partner of the pharmaceutical industry and the global leader in the CDMO space – because we are the strongest team running the most competitive network"

Values

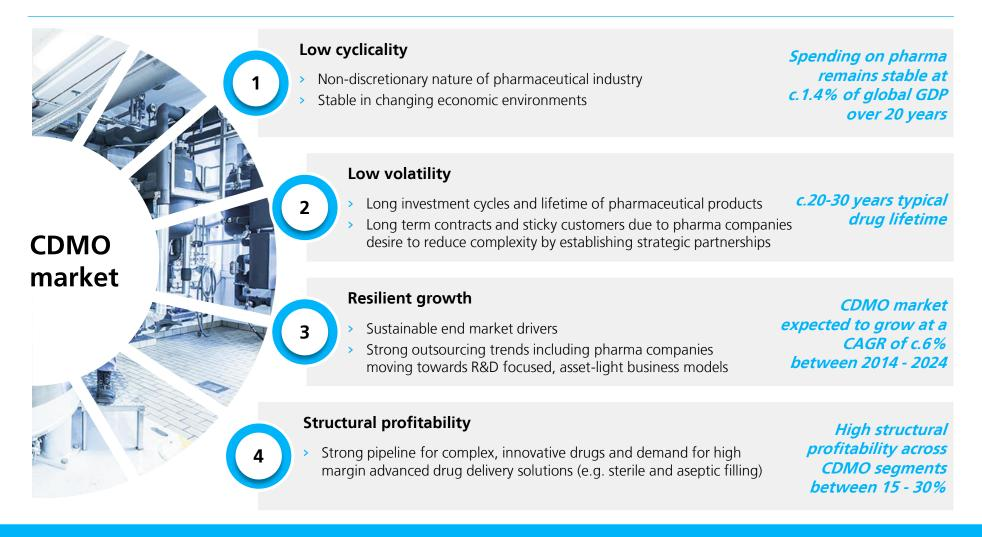


Executive summary: Status & outlook Looking back: 2019 in facts & figures

Looking ahead: 2020 and beyond

- > The playing field
- > Size matters
- > Outlook

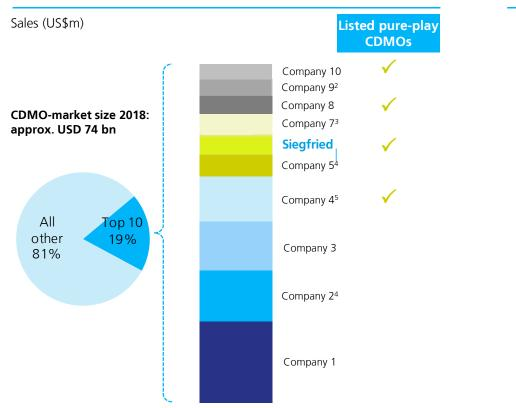
CDMO market: Key highlights



The CDMO market offers attractive growth dynamics

Siegfried today is among the few leading CDMO that are recognised as strategic partners to the pharmaceutical industry

Market share of top players¹



Key facts

> Despite a considerable number of transactions, the CDMO market remains very fragmented
 > The top 10 players generate approx. 20% of the total CDMO market
 > There is a long list of medium-sized and smaller companies offering CDMO services
 > Significant room for consolidation left, especially in the small molecule segment of the CDMO market
 > Siegfried is amongst the top 10 CDMO players
 > There is strong bias especially by 'Big Pharma' for large CDMOs
 > Big Pharma prefers few, long-term, reliable relationships and favor large CDMOs over smaller

Siegfried is well positioned to further advance within the top tier CDMO by organic growth as well as consolidation of smaller players through M&A

Source: Company information, press research

- 1. Based on 2018 sales (if not stated otherwise)
- Estimate based on sales 2017A increased by average CDMO market growth rate (6.1%)
 Estimate based on management projections (as of Jul-2017)

Media & Analyst Conference – 04 March 2020

- 4. Estimate based on sales 2017A increased by average 2-year historical growth rate
- 5. Sales 2017A shown due to change in reporting in 2018A

ones

Executive summary: Status & outlook Looking back: 2019 in facts & figures

Looking ahead: 2020 and beyond

- > The playing field
- > Size matters
- > The investment case

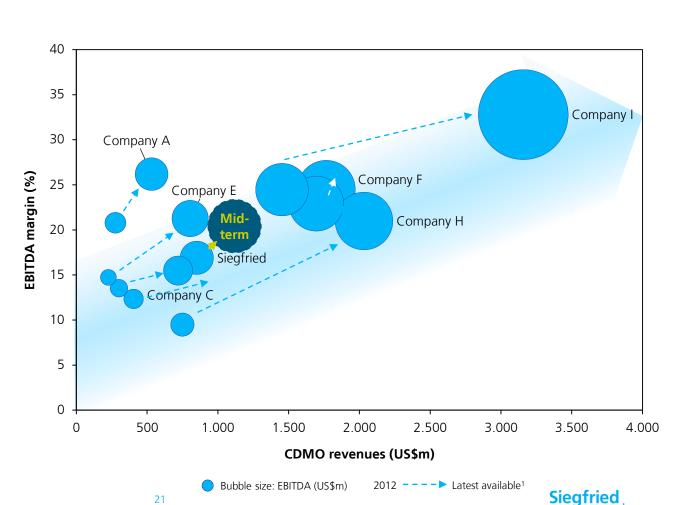
Siegfried's strategy: The pharmaceutical industry is changing, leading to a convergence of favourable trends for CDMOs

	Focus on R&D and marketing & distribution	 Focus of investments on key value drivers: Innovation, marketing / distribution Increasingly less focus on in-house process development and production as pharma companies are changing their business model towards more asset light manufacturing set-up
2 🕏	Increased cost awareness	 Pharma companies are reducing the complexity of their supply chains driven by an increasing cost pressure within the industry Outsourcing can serve as "insurance" against R&D failure and fixed asset write-offs
3 -, Å	Break-through innovations	 Innovations often come from small pharma which do not have in-house process development or manufacturing capabilities
4	Increasing complexity	New pharmaceutical entities and medicinal therapies benefit from integrated offering of drug substances and drug products to reduce "time-to-market"
5000	Proactive life cycle management	 Loss of exclusivity requires pharma companies to lower production cost in order to maintain profitability and maximize value of innovative drugs after patent expiry

The big picture: Well executed growth strategies translate into higher profitability for CDMO

Key facts

- CDMO business model offers significant economies of scale
 - » Larger players generate higher **EBITDA** margins
 - » Sales growth often translates into increasing EBITDA margins
- Self-amplifying process
 - » Larger players generate more EBITDA (absolute and relative) than smaller peers, which can then be invested in further growth and margin expansion
- Strategic optionality
 - » Pursuing growth strategies via either internal development or M&A – or both



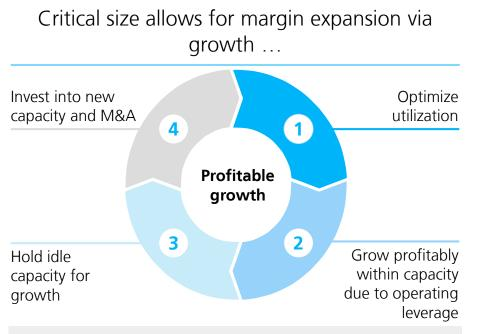
Scale and profitability

Media & Analyst Conference – 04 March 2020

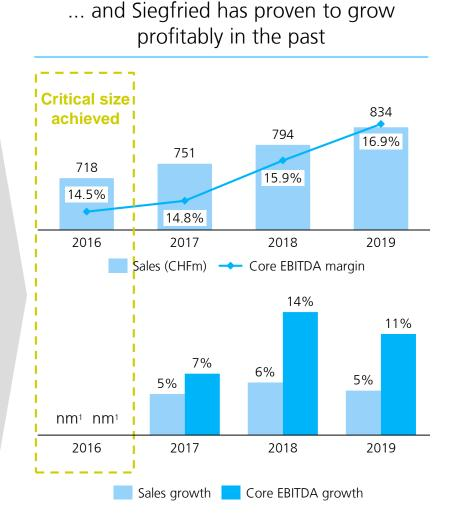
1. Siegfried 2019 figures, 2017 data for peers

Source: Company information

Critical size: Actively managed operations and product portfolio allows for new business intake and continued investments into growth



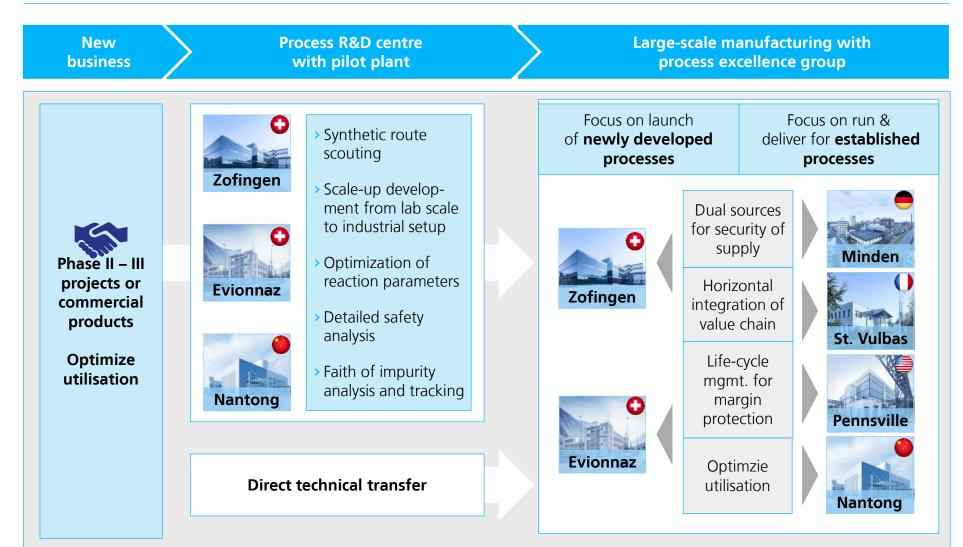
- > Siegfried continuously optimizes the utilization of its network
- Free capacity allows to grow organically within the existing structure and to harvest market opportunities
- Due to the operating leverage of an optimized network, incremental growth increases profitability
- In order to hold idle capacity, new capacity needs to be added
- New capacity can be added via organic investments and via acquisition of new assets



1. Not meaningful due to integration effects of BASF acquisition Media & Analyst Conference – 04 March 2020

Siegfried

DS network setup: Efficient division of competences along all sites to best address customer needs and process requirements



Strategy EVOLVE drives Siegfried's organic and external growth agenda based on a set of independent strategic options

Investments in technology base and existing network



- > Strengthening technology base in small molecule manufacturing
- Organic expansion into large molecules: Aseptic fill & finish as well as formulation development for large molecules ("biologics")
- Investments to de-bottleneck and release hidden capacity as well as addition of new capacity on existing sites

Acquisitions in Drug Products



 Acquisitive growth in oral solid dosage form and sterile/aseptic filling capacities in Europe and the US to reach critical size in DP space

Acquisitions in Drug Substances



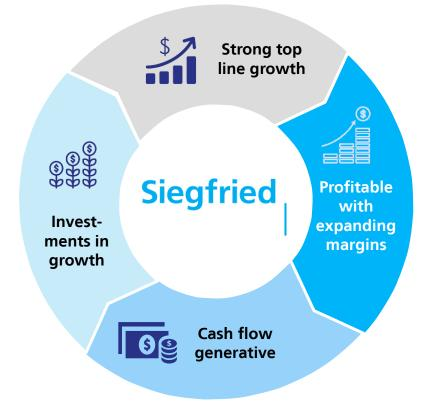
- > Continued acquisitive growth in small molecule DS
- Depending on opportunity, acquisition of small-scale biologics
 DS manufacturing assets

Executive summary: Status & outlook Looking back: 2019 in facts & figures

Looking ahead: 2020 and beyond

- > The playing field
- > Size matters
- > Outlook

Siegfried has a clear agenda for value creation

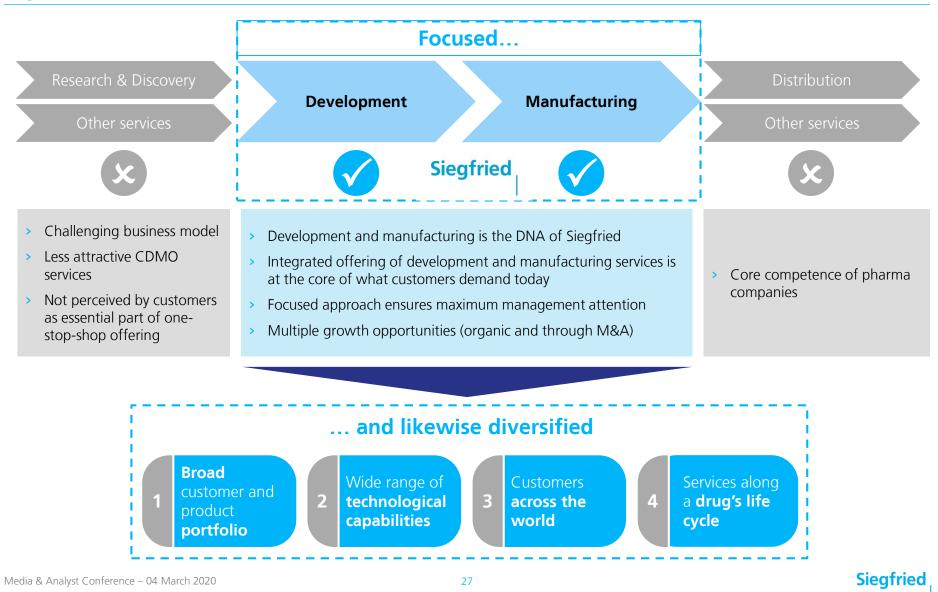


Siegfried's agenda for value creation

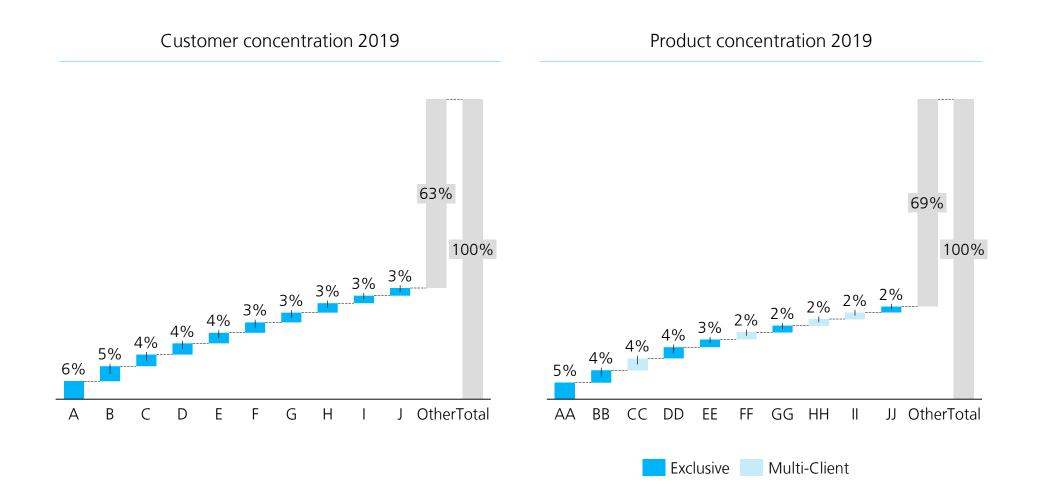
- Well positioned to capitalize on the growth dynamics of the CDMO market based on its unique value proposition to customers as well as organic and inorganic growth opportunities
- Expanding margins supported by a number of robust drivers including economies of scale, critical size, portfolio mix effects and optimization of utilization rates
- > **Cash generation** as basis for attractive shareholder returns and continued investment into growth
- > Broad range of strategic options to further drive growth including M&A

Siegfried steadily compounds attractive profits and thereby is well prepared to continuously invest in growth, organic as well as M&A – and to actively participate in the consolidation of the CDMO industry

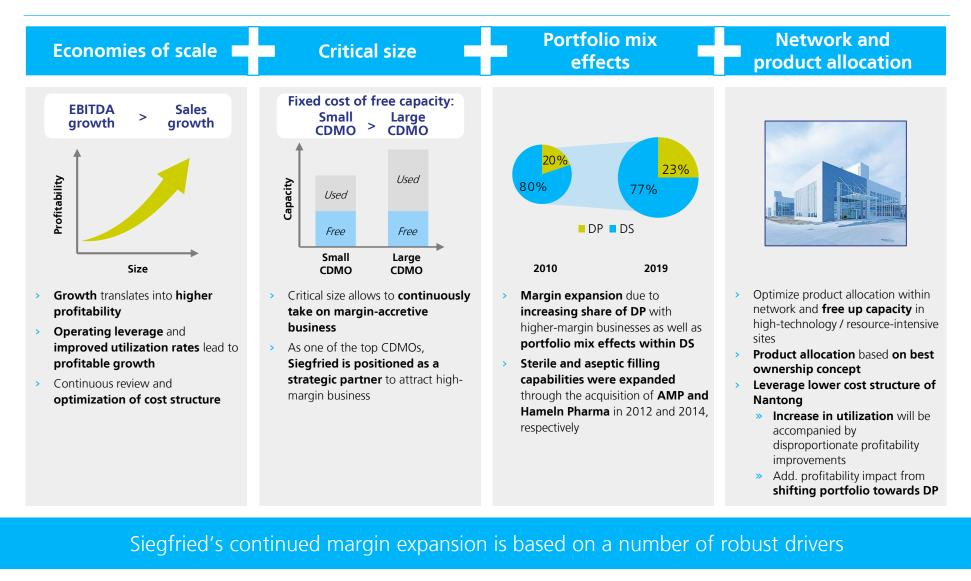
Siegfried's pure-play CDMO model is diversified across different layers



Highly diversified business portfolio across products and customers with low dependency on a single customer or a single product

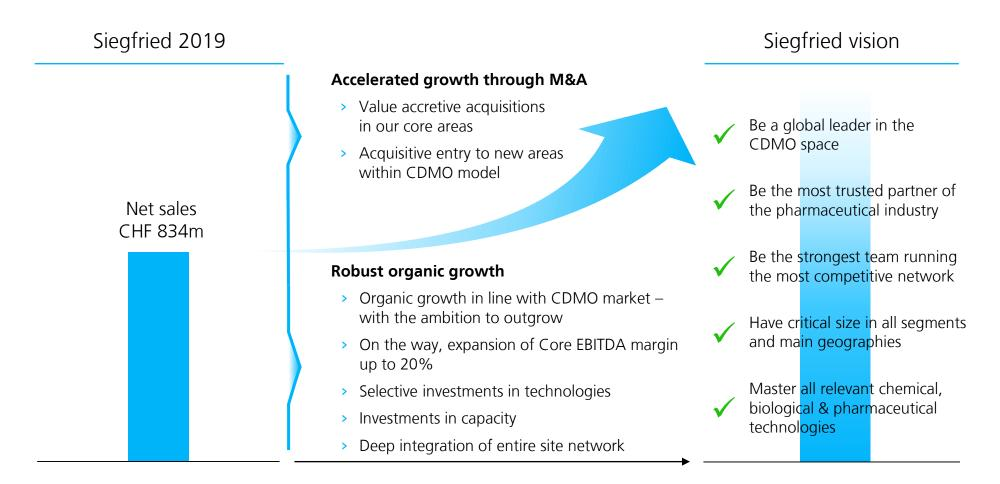


Cornerstones to expand EBITDA margin into 20% margin corridor



Siegfried

Siegfried's ambition: Consistently deliver robust organic growth and execute value accretive M&A to outgrow market and competition



Outlook for 2020: Despite macro uncertainty (COVID-19), low single-digit sales growth (in LC) with modest expansion of Core EBITDA margin – mid-term outlook confirmed

Executive summary: Status & outlook Looking back: 2019 in facts & figures Looking ahead: 2020 and beyond

- > The playing field
- > Size matters
- > Outlook

Siegfried



expect more